



Free Writing Prospectus | Creative Media & Community Trust Corporation

Filed Pursuant to Rule 433 | Dated August 10, 2023 | Registration Statement No. 333-268032

Creative Media & Community Trust Corporation (formerly known as CIM Commercial Trust Corporation) ("CMCT") has filed a registration statement (including a base prospectus) with the Securities and Exchange Commission (the "SEC") in respect of the offering to which this communication relates. Before you participate in CMCT's offering of Series A1 Preferred Stock, you should read the prospectus supplement, dated November 23, 2022, and the accompanying base prospectus, dated November 22, 2022 (please note that CMCT's offerings of Series A Preferred Stock and Series D Preferred Stock have been terminated). Before making any investment in such offering, you should read the other documents CMCT has filed with the SEC for more complete information about CMCT and such offering. You may obtain these documents for free by visiting EDGAR on the SEC web site at www.sec.gov. You may request to receive a prospectus in respect of either of the foregoing offerings by calling toll-free at 1-866-341-2653.

Note: All pages of the presentation must be viewed in conjunction with the Important Disclosures starting on page 37. See "Property Pictures" on page 37 under Important Disclosures.	
www.creativemediacommunity.com 62023 CMCT CMCT Creative Media & Community Trust Corporation	2

Forward-looking Statements

The information set forth herein contains certain "forward-looking statements" within the meaning of Section 27A of the Securities Act of 1933 and Section 21E of the Securities Exchange Act of 1934 (the "Exchange Act"), which are intended to be covered by the safe harbors created thereby. These statements include the plans and objectives of management for future operations, including plans and objectives relating to future growth of our business and availability of funds.

Such forward-looking statements may be identified by the use of forwardlooking terminology such as "may," "will," "project," "target," "expect," "intend," "might," "believe," "anticipate," "estimate," "could," "would," "continue," "pursue," "potential," "forecast," "seek," "plan," "opportunity," "should", or "goal" or the negative thereof or other variations or similar words or phrases. Such forward-looking statements also include, among others, statements about CMCT's plans and objectives relating to future growth and outlook. Such forward-looking statements are based on particular assumptions that management of CMCT has made in light of its experience, as well as its perception of expected future developments and other factors that it believes are appropriate under the circumstances Forward-looking statements are necessarily estimates reflecting the judgment of CMCT's management and involve a number of risks and uncertainties that could cause actual results to differ materially from those suggested by the forward-looking statements. These risks and uncertainties include those associated with (i) the timing, form, and operational effects of CMCT's development activities, (ii) the ability of CMCT to raise in place rents to existing market rents and to maintain or increase occupancy levels, (iii) fluctuations in market rents, (iv) the effects of inflation and higher interest rates on the operations and profitability of CMCT and (v) general economic, market and other conditions. Additional important factors that could cause CMCT's actual results to differ materially from CMCT's expectations are discussed under the section "Risk Factors" in CMCT's Annual Report on Form 10-K for the year ended December 31, 2022.

The forward-looking statements included herein are based on current expectations and there can be no assurance that these expectations will be attained. Assumptions relating to the foregoing involve judgments with respect to, among other things, future economic, competitive and market conditions and future business decisions, all of which are difficult or impossible to predict accurately and many of which are beyond CMCT's control. Although we believe that the assumptions underlying the forwardlooking statements are reasonable, any of the assumptions could be inaccurate and, therefore, there can be no assurance that the forward looking statements included herein will prove to be accurate. In light of the significant uncertainties inherent in the forward-looking statements expressed or implied herein, the inclusion of such information should not be regarded as a representation by CMCT or any other person that CMCT's objectives and plans will be achieved. Readers are cautioned not to place undue reliance on forward-looking statements. Forward-looking statements speak only as of the date they are made. CMCT does not undertake to update them to reflect changes that occur after the date they are made, except as may be required by applicable securities law.

Note: All pages of the presentation must be viewed in conjunction with the Important Disclosures starting on page 37. See "Property Pictures" on page 37 under Important Disclosures.
www.creativemedia.community.com | ©2023 CMCT | CMCT Creative Media & Community Trust Corporation

CIM Group: Manager of CMCT



1994 Established	445 Real Assets Owned and Operated	\$31.5B Assets Owned and Operated	1,000+ Employees	9 Corporate Offices Worldwide
CIM Group ("CIM") is a community-focuse real estate and infra: owner, operator, len- and developer.	structure	Projects		
CIM Group owns ~45.7% of CMCT ¹	432 Park Avenue 518,250 SF For Sale Ground Floor Retail	Residential, 384,500 SF H	lotel, For Sale 491,000	Jependent Austin) SF For Sale Residential, Floor Retail, Parking
Competitive Advanta Diverse Team of In-Hou Professionals Commitment to Commi Disciplined Approach	ise		or Sale Residential, 143,000	Annie Westgate Los Angeles SF tial, Ground Floor Retail

CIM data as of 3/31/2023 (Assets Owned and Operated is unaudited). See disclosure statement under "Assets Owned and Operated" and "Property Pictures" on page 37. 1) Includes affiliates of CIM and officers and directors of CMCT. As of August 3, 2023.

www.creativemediacommunity.com | ©2023 CMCT | CMCT Creative Media & Community Trust Corporation

Creative Media & Community Trust Corporation ("CMCT") CMCT



CMCT

Executing on strategy to grow multifamily portfolio

- Seeking newer vintage, highly amenitized, premier assets in high barrier-to-entry markets
- Acquired three Class A multifamily assets totaling 696 units in 1Q'23¹
- 2Q'23 occupancy increased to 83.9% (From 80.7% in 1Q'23) (two of the three buildings are in initial lease-up following completion of construction)

Significant progress on asset-light value-add and development pipeline

- 1007 & 1021 E 7th Street (East Austin) Received final entitlement in June to develop multifamily building
- 3601 South Congress (Austin) Received approval of zone change in July for a portion of the
 property that was not previously zoned for multifamily the entire 16 acre campus is now zoned
 for multifamily
- 1910 Sunset Boulevard (Echo Park, Los Angeles) in process of obtaining final permits to build 36 multifamily units - expect to commence construction later in 2023

Improved office occupancy and leased percentage; improved hotel occupancy

- 2Q'23 occupancy of 83.0% (up from 81.3% at the end of 1Q'23)
- 2Q'23 leased percentage of 84.5% (up from 84.4% at 1Q'23)
- 24,237 square feet of signed but uncommenced leases at end of 2Q'23
- Hotel net operating income increased to \$8.3 million in first half of 2023 (from \$5.6 million in first half of 2022)

Steps to improve liquidity

- Raised \$51.0 million of Series A1 preferred stock in the first half of 2023
- Amount drawn on revolving credit facility declined to \$92.0 million at the end of 2Q'23 (from \$122.0 million at the end of 1Q'23)

1) Includes 50% joint venture of 1902 Park Avenue in Echo Park, Los Angeles (75 units)





Note: All pages of the presentation must be viewed in conjunction with the Important Disclosures starting on page 37. See "Property Pictures" on page 37 under Important Disclosures.

CMCT: Investing Ahead of the Curve





Strategy designed to benefit from the trend toward a more cohesive work/live lifestyle

Track record of identifying and investing in vibrant and emerging communities

Resources, market knowledge and relationships for smooth execution of transactions

Asset-light development approach and attractive pipeline of "next generation" properties

Access to capital to execute business plan

Note: All pages of the presentation must be viewed in conjunction with the Important Disclosures starting on page 37. See "Property Pictures" on page 37 under Important Disclosures.

Designed to Benefit From Changing Lifestyles¹

CMCT



Designed to Benefit From Changing Lifestyles¹



The pandemic accelerated the trend toward a more cohesive work/live lifestyle.

Key Office Trends

- Growing demand for "creative office"
- Desire for spaces that inspire
 employees
- Emphasis on comfort, cool
 and "wow factor"
- Battle to recruit and retain top talent

What is "creative office"? Creative office space diverges from traditional office norms. It includes bright, open, and thoughtfully designed spaces that encourage creativity, flexibility and collaboration.



1) Statements made on this slide are based on CIM's observations and beliefs.

Note: All pages of the presentation must be viewed in conjunction with the Important Disclosures starting on page 37. See "Property Pictures" on page 37 under Important Disclosures www.creativemediacommunity.com | ©2023 CMCT | CMCT Creative Media & Community Trust Corporation

Designed to Benefit From Changing Lifestyles



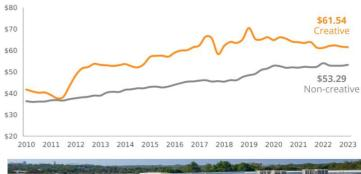
Creative Office Statistics¹

Creative office assets command a ~15% rent premium over traditional office space.

Creative office represents nearly 5% of national office inventory.

Industries demanding creative office space include technology, media, entertainment, design and fashion, in addition to more traditional business types like financial services.








1) Source: JLL US Creative Office Report – January 2023

Note: All pages of the presentation must be viewed in conju unity.com | ©2023 CMCT | CMCT Creative Media & Community Trust Corporation

ng on page 37. See "Property Pictures" on page 37 under Imp

Assets in Vibrant and Emerging Sub-Markets¹

CMCT



Assets in Vibrant and Emerging Sub-Markets



@sycamoredistrict

Case Study:

Sycamore Media District in Hollywood

Transformed into a flourishing, walkable urban locale

Home to leading media and entertainment companies such as SiriusXM, Roc Nation, Showtime, Ticketmaster/Live Nation, Oprah



page 37. See "Property Pictures" on page 37 under Importa nediacommunity.com | ©2023 CMCT | CMCT Creative Media & Community Trust Corporation

Resources, Market-Knowledge and Relationships



Core in-house capabilities include acquisition, credit analysis, development, financing, leasing, on-site property management and distribution

70% of investments sourced off-market¹

CMCT Management



Shaul Kuba CMCT Chief Investment Officer and CMCT Board Member CIM Group Co-founder Head of CIM's Development Team and actively involved in the successful development, redevelopment and repositioning of CIM's real estate assets around the U.S.



David Thompson

CIM Group CFO and Principal 15 years of previous experience with Hilton Hotels Corporation, most recently as Senior Vice President and Controller



Barry Berlin CMCT CFO

Serves in various finance and accounting roles within CIM Group and is CEO, Chairman and CFO of CMCT's lending business

1. Off-market percentage based on invested equity across all CIM investments.



Inside Board Members

Richard Ressler CIM Group Co-founder

CMCT Chairman of the Board Chair of CIM's Executive, Investment, Allocation and Real Assets Management Committees

- Founder of Orchard Capital Corp., OFS Capital Management (a full service provider of leveraged finance solutions) and OCV Management (owner of technology companies)
- Chairman of the Board of CIM Real Estate Finance Trust, Inc.
- Previously worked at Drexel Burnham Lambert, Inc. and began his career as an attorney with Cravath, Swaine and Moore, LLP



Avi Shemesh

CIM Group Co-founder CMCT Board Member

Responsible for CIM's long-term relationships with strategic institutions and oversees teams essential to acquisitions, portfolio management and internal and external communication

Note: All pages of the presentation must be viewed in conjunction with the Important Disclosures starting on page 37. See "Property Pictures" on page 37 under Important Disclosures.

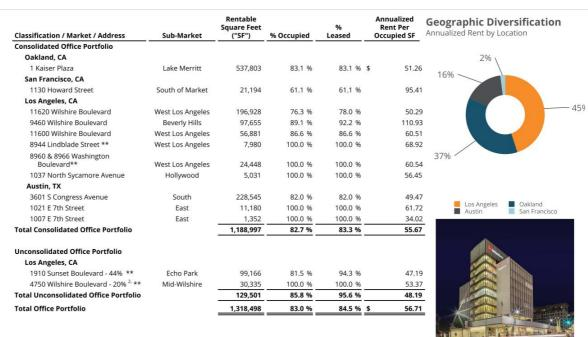
www.creativemediacommunity.com | ©2023 CMCT | CMCT Creative Media & Community Trust Corporation



Resources, Market-Knowledge and Relationships¹



Class A & Creative Office Portfolio



 As of 6/30/2023
 We sold 80% of our interest in 4750 Wilshire Boulevard to co-investors (the "JV Partners") in February 2023 with our remaining 20% interest now in which is in the process of converting 2 out of the buildings 3 floors into for-lease multifamily units.
 **See "Development Pipeline" tables on slide 17, ture with the JV Partner

Note: All pages of the presentation must be viewed in conju ion with the Important Disclosures starting on page 37. See "Property Pictures" on page 37 under Important Disclosures

unity.com | ©2023 CMCT | CMCT Creative Media & Community Trust Corporation



Multifamily Portfiolio

Classification / Market / Property	Sub-Market	Units	% Occupied	1000	nnualized Rent thousands) ¹	Per 0	thly Rent Occupied Unit ²
Consolidated Office Portfolio							
Oakland, CA							
Channel House	Jack London Distict	333	81.4 %	\$	10,879	\$	3,345
1150 Clay	Downtown	288	86.5 %		8,209		2,747
Total Consolidated Multifamily Portfolio	-	621	83.8 %	\$	19,088	\$	3,059
Unconsolidated Multifamily Portfolio							
Los Angeles, CA							
1902 Park Avenue - 50%	Echo Park	75	85.3 %	\$	1,334	\$	1,737
Total Unconsolidated Multifamily Portfolio		75	85.3 %	\$	1,334	\$	1,737
Total Multifamily Portfolio		696	83.9 %	\$	20,422	\$	2,914

Hotel & Parking Garage

ocation / Property	Sub-Market	% Occupied ³	 RevPAR
Sacramento, CA			
Sheraton Grand Hotel	Downtown/Midtown	80.9 %	\$ 163.18
Sheraton Grand Hotel Parking Garage & Retail	Downtown/Midtown	81.0 %	NA

Represents gross monthly base rent under leases commenced as of June 30, 2023, multiplied by twelve. This amount reflects total cash rent before concessions.
 Represents gross monthly base rent under leases commenced as of June 30, 2023, divided by occupied units. This amount reflects total cash rent before concessions.
 Represents trailing six-month occupancy as of June 30, 2023, calculated as the number of occupied rooms divided by the number of available rooms.

Note: All pages of the presentation must be viewed in conjunction with the Important Disclosures starting on page 37. See "Property Pictures" on page 37 under Important Disclosures.

www.creativemediacommunity.com | ©2023 CMCT | CMCT Creative Media & Community Trust Corporation



1,500+ Multifamily Units in the Pipeline

ation	Sub-Market	Notes
4750 Wilshire Boulevard ²	Mid-Wilshire	Multifamily
1021 & 1007 E 7th Street	East Austin	Multifamily
3601 South Congress (Penn Field)	Austin	Multifamily
1910 Sunset Boulevard ³	Echo Park, Los Angeles	Multifamily
8944 Lindblade Street, 8960 & 8966 Washington Boulevard ⁴	West Los Angeles	Creative Office
3101 S. Western Avenue ⁵	Jefferson Park, Los Angeles	Multifamily
3022 S. Western Avenue ⁵	Jefferson Park, Los Angeles	Multifamily
2 Kaiser Plaza	Oakland	Multifamily
Sheraton Grand Parking Garage	Sacramento	Multifamily development over existing parking gara
466 Water Street	Jack London Square, Oakland	Multifamily

As of 6/30/2023
 CMCT owns a 20% interest in the property through an unconsolidated joint venture which is in the process of converting 2 of the building's 3 floors into luxury for-rent multifamily units.
 CMCT and CIM-managed separate account purchased the property in February 2022 through a joint venture. CMCT owns approximately 44% of the property.
 Currently these buildings (32,428 sf in aggregate) are 100% leased to a single tenant.
 Intend to develop a total of approximately 160 residential units across both properties.

Note: All pages of the presentation must be viewed in conjunction with the important Disclosures starting on page 37. See "Property Pictures" on page 37 under important Disclosures. 17 www.creativemediacommunity.com | ©2023 CMCT | CMCT Creative Media & Community Trust Corporation



Asset-Light Approach Enhances ROI

CMCT may coinvest up to 80% of each project in order to enhance returns (through management fee and promote income) and mitigate risk (by reducing CMCT's check size per project)

CMCT Competitive Advantages

- Distribution
 - Access to 180 global institutional investors around the globe
- Development
 - Highly seasoned CIM Development team with 100+ team members with experience in urban planning, construction, design, architecture, engineering and project management

Note: All pages of the presentation must be viewed in conjunction with the Important Disclosures starting on page 37. See "Property Pictures" on page 37 under Important Disclosures.

Capital Structure Designed To Enhance Returns and Mitigate Risk



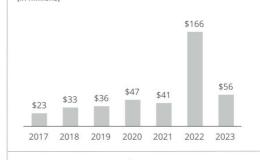
Preferred Stock Program

- » Access to continuously offered preferred stock allows CMCT to enhance returns by executing on high return business plans while minimizing risks for common stockholders
- » CMCT began issuing its Series A1 Preferred Stock in June 2022 and has terminated its offering of its Series A Preferred Stock and Series D Preferred Stock

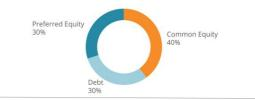
Series A1

- » Perpetual Preferred Stock
 - Series A1 coupon of 7.08% as of 6/30/23¹
- » Series A1 is continuously offered bi-monthly issuance
- » CMCT and investor option to call/redeem five years from issuance at stated value, plus accrued and unpaid dividends²
- » Redemption payable in cash or CMCT common stock, at election of CMCT³

Historical Preferred Stock Issuance³ (in millions)



Target Capital Structure⁴



1) As of June 30, 2023. See number 5 on slide 36 for more information. 2) With respect to the Series A1, Series A and Series D Preferred Stock, shares can be redeemed at the option of the holder during the first five years following the issuance date, subject to a redemption fee. CMCT may redeem without a fee after the 24 months from the issuance date with respect to the Series A1 and after the fifth anniversary of the date of issuance must be paid in cash. 3) Represents gross proceeds from issuances of Series A1, A, D through June 30, 2023 (all L Preferred Stock has been repurchased or redeemed), calculated as the number of shares issued net of redeemptions, multiplied by the stated value per share; proceeds are not net of commissions, fees, allocated costs or discount, as applicable. Includes Series A1 referred stock issued to CIM Group In lieu of cash payment of the asset management fee. 4) Common equity based on fair value. Debt and preferred equity based on their respective stated value.

Note: All pages of the presentation must be viewed in conjunction with the Important Disclosures starting on page 37. See "Property Pictures" on page 37 under Important Disclosures

www.creativemediacommunity.com | ©2023 CMCT | CMCT Creative Media & Community Trust Corporation

CMCT Property Summaries

Bay Area: Recent Multifamily Acquisitions



Newer vintage, premier multifamily in high barrier to entry market acquired at a steep discount to replacement cost

Channel House (Jack London Square)

- $\, {\rm *}\,$ Acquired in 1Q'23 for \$134.6 million, or \$404,000 per unit (333 total units)
- » Conveniently located just steps to the ferry with direct access to San Francisco

1150 Clay Street (Downtown Oakland)

- » Acquired in 1Q'23 for \$145.5 million, or \$505,000 per unit (288 total units)
- » Conveniently located downtown and steps from the BART with easy access to San Francisco

1. Based on CMCT's analysis. 2. Source: Costar (January 2023).

Oakland Market

- Recent strong absorption is a precursor to future rent growth.
- Oakland had a wave of new Class A supply from 2018-2022, but nearly 80% of the new supply has been absorbed.²
- [•] Limited multifamily supply growth²
- Under Construction as % of Inventory
- ° SF 4.3%
- Oakland 2.9%
- $^\circ~$ Average of top 25 US markets 6.9%



Note: All pages of the presentation must be viewed in conjunction with the Important Disclosures starting on page 37. See "Property Pictures" on page 37 under Important Disclosures.



1902 Park Avenue (Echo Park)

- » Acquired in 1Q'23 for \$19.1 million, or \$255,000 per unit (50% joint venture) on an off-market basis
- » Newer vintage asset that opened in 2011
- » Echo Park is an emerging trendy submarket northwest of downtown LA; walkable area with dozens of dining and entertainment options
- » Recent new leases executed at a significant premium to in-place rents
- » 1 BR- \$2,100-\$2,250 (versus average in place of \$1,655)
- » 2 BR \$2,700-\$2,750 (versus average in place of \$2,223)



4750 Wilshire Boulevard (Park Mile)

- » Converting unleased space to multifamily
- » Closed coinvestment in 1Q'23 whereby CMCT to earn a management fee and potentially a promote; CMCT's ownership declined to 20%
- » Started renovation in March 2023
- » Centrally located in affluent Park Mile/Hancock Park surrounded by multi million dollar single family homes
- » Short drive time to Hollywood/West Hollywood (10 minutes), Beverly Hills/Culver City/Downtown LA (20 minutes) and Santa Monica (30 minutes)



Note: All pages of the presentation must be viewed in conjunction with the Important Disclosures starting on page 37. See "Property Pictures" on page 37 under Important Disclosures.

www.creativemediacommunity.com | ©2023 CMCT | CMCT Creative Media & Community Trust Corporation

Beverly Hills: Premier Located Class A Office & Retail CMCT

9460 Wilshire Boulevard (Beverly Hills)

- » In August 2022, signed 20 year, ~18,000 SF lease for a Rolls Royce showroom
- » The previously underutilized retail space was occupied by a real estate brokerage firm and a financial advisor
- $\, \ast \,$ CMCT has originated or renewed leases with all current tenants since 2018 acquisition
- » Prominent location in the prestigious Golden Triangle of Beverly Hills and adjacent to the Four Seasons Beverly Wilshire Hotel and Rodeo Drive
- » Leased % increased to 92.2% at end of 1Q'23 (from 91.0% at end of 2022)



Artistic renderings are for illustrative purposes only

Note: All pages of the presentation must be viewed in conjunction with the Important Disclosures starting on page 37. See "Property Pictures" on page 37 under Important Disclosures.

Austin: Stabilized Creative Office with Potential To Add Multifamily





Overview

- CMCT acquired the 16-acre campus at 3601 S. Congress Ave in 2007 in an off-market transaction; In-place rents have increased more than threefold since the acquisition
- The creative office campus attracts a diverse tenant mix including technology, media and entertainment companies
- In 2020, CMCT completed a \$15 million, ~44,000 SF office building on the campus. CMCT fully leased the new building through 2029 with an expected return on cost at stabilization of 11%
- CMCT is evaluating adding one or more multifamily buildings to the creative office campus. In June 2022, the City Council approved zoning changes that allow CMCT to add more density on this property. In July 2023, received approval of zone change for the portion of the property that was not previously zoned for multifamily - the entire 16 acre campus is now zoned for multifamily

1) Source Costar July 2021 Office Market Report

Note: All pages of the presentation must be viewed in conjunction with the Important Disclosures starting on page 37. See "Property Pictures" on page 37 under Important Disclosures starting on page 37. See "Property Pictures" on page 37 under Important Disclosures starting on page 37. See "Property Pictures" on page 37 under Important Disclosures starting on page 37. See "Property Pictures" on page 37 under Important Disclosures starting on page 37. See "Property Pictures" on page 37 under Important Disclosures starting on page 37. See "Property Pictures" on page 37 under Important Disclosures starting on page 37. See "Property Pictures" on page 37. www.creativemediacommunity.com | ©2023 CMCT | CMCT Creative Media & Community Trust Corporation

A Compelling Growth Market

- No state income tax and diverse employment sources - government, education and tech
- Home to many large U.S. corporations including Amazon, Facebook, Apple, Cisco, eBay, GM, Google, IBM, Intel, Oracle, Paypal, 3M and Whole Foods
- Rapid market office rent growth (10 year CAGR of 5.6%) ¹
- Population growth Five year forecast growth rate of 2.0% (versus 0.5% in the U.S.)¹



East Austin: Multifamily Development





- The Property is located in the East Austin submarket of Austin, TX.
- The building is located on one of the main thoroughfares of Austin, East 7th Street, and within 1.5 miles of seven existing CIM properties
- This corridor is among the most desirable locations for creative office space and residential in Austin as it has numerous food and dining options within close proximity and provides direct access to both the CBD and Eastside.

Overview

- » In November 2020, CMCT acquired 1021 E 7th Street for \$6.1 million on an off-market basis; In July 2022, CMCT acquired 1007 E 7Th Street, an adjacent property, for \$1.9 million
- » In total, represented ~14,000 sf of office 100% leased on a ~36,000 of contiguous land SF prime for development
- CMCT intends to demolish the buildings when the last lease expires in 2023 and construct premier multifamily.
 In June 2023, received final entitlements allowing for construction of an 8-story multifamily building.

int, 14 Central Business District East

Note: All pages of the presentation must be v res starting on page 37. See "Property Pictures" on page 37 under Important Disclo ity.com | ©2023 CMCT | CMCT Creative Media & Community Trust Corporation

Echo Park: Office Value-Add & Ground-Up Multifamily



Overview

- » CMCT and a CIM-managed separate account acquired 1910 W. Sunset Blvd for approximately \$51 million in February 2022 (CMCT owns ~44%)
- » Approximately 100,000 SF creative office building and expected to break ground in late 2023 to develop approximately 36-unit residential units by-right (in process of obtaining permits)
- » The 8-story building with floor-to-ceiling windows is the tallest in Echo Park, providing spectacular views in all directions
- » Ability to create 13-foot ceiling heights on newly renovated space
- » Ideal location and product for entertainment, and fashion tenants

) Source Costar; based on East Hollywood/Silver Lake submarket. Accessed May 2022. Note: All pages of the presentation must be viewed in conjunction with the Important Disck

www.creativemediacommunity.com | ©2023 CMCT | CMCT Creative Media & Community Trust Corporation

A Dynamic Submarket

CMC

- Echo Park is a trendy submarket northwest of downtown LA; walkable area with dozens of dining and entertainment options
- Located ~1 mile from Dodgers Stadium and adjacent to newly renovated Echo Park Lake, which features walking paths, picnic areas, paddle boats and lotus flower gardens
- Easy access to four major freeways (Hollywood, Pasadena, Glendale and Golden State Freeways); approximate 20 minute drive to Hollywood, Downtown LA, Pasadena and Burbank
- Average 10-year annual office rent growth of 5.0%¹
- Average 10-year office vacancy of 6.7%¹





Culver City: Potential Creative Office Development





A Dynamic Thriving Submarket

- Well-located asset in the heart of Culver City
- Home to several high-profile media and technology companies including Apple, Amazon, HBO and Sony
- Adjacent to the Metro Expo Line, offering easy access to both the Westside and Downtown LA
- Office Rent growth 16% CAGR over the last decade¹

Overview

- » In 2014, CMCT acquired Lindblade Media Center for \$18.5 million
- » Campus consists of:
- ~24,448 sf of creative office space at 8960 & 8666 Washington Boulevard
- ~7,980 sf at 8944 Lindblade Street currently used for broadcasting
- » Potential to redevelop into creative office

1) Source JLL offering memorandum, August 2021. Artistic renderings are for illustrative purposes only

Note: All pages of the presentation must be viewed in conjunction with the Important Disclosures starting on page 37. See "Property Pictures" on page 37 under Important Disclosures starting on page 37. See "Property Pictures" on page 37 under Important Disclosures starting on page 37. See "Property Pictures" on page 37. See "Pictures" on page

Jefferson Park: Multifamily Development







An Emerging Submarket

- Jefferson Park is home to a variety of residential buildings, shops, restaurants and offices
- Adjacent to West Adams neighborhood where CIM has renovated and developed dozens of apartments, restaurants and retail spaces since 2016
- Convenient access to the 10 and 110 freeways
- 1.5 miles from the University of Southern California and 5.5 miles from downtown Culver City, home to several premier technology and entertainment companies

Overview

- » In 1Q'22, CMCT acquired 3101 S. Western, which is located on a ~11,300 sf land site for \$2.3 million
- » CMCT intends to entitle the property and develop approximately 40 residential units. Option to begin construction in 2023
- » In 2Q'22, CMCT acquired 3022 S. Western, which is located on a ${\sim}28{,}300$ sf land site for \$5.6 million
- » CMCT intends to entitle the property and develop 119 residential units. Construction targetted to begin in 2024

Note: All pages of the presentation must be viewed in conjunction with the Important Disclosures starting on page 37. See "Property Pictures" on page 37 under important Disclosures.

Oakland: Multifamily Development





An Emerging Submarket

- 2 Kaiser Plaza is well located in the heart of Lake Merritt and just a six-minute walk from the BART, offering direct access to San Francisco
- Oakland has numerous local dining options and has emerged as a "cool" place to live and work.

Overview

- » CMCT acquired 2 Kaiser Plaza in 2015; the property is currently utilized as surface parking
- » CMCT recently submitted a request to entitle 2 Kaiser Plaza for multifamily, as it is currently entitled for office but can be developed as multifamily by right. CMCT believes that the entitlement will create incremental value for the land near term
- » Current plans contemplate 596 units

Note: All pages of the presentation must be viewed in conjunction with the Important Disclosures starting on page 37. See "Property Pictures" on page 37 under Important Disclosures.	
www.creativemediacommunity.com 62023 CMCT CMCT Creative Media & Community Trust Corporation	29



Appendix

Note: All pages of the presentation must be viewed in conjunction with the Important Disclosures starting on page 37. See "Property Pictures" on page 37 under Important Disclosures. www.creativemediacommunity.com | ©2023 CMCT | CMCT Creative Media & Community Trust Corporation



CIM is committed to incorporating Environmental, Social and Governance (ESG) criteria into its business strategies and day-today operations while supporting its tenants, employees and communities in these initiatives.¹



Sustainable & Environmental Initiatives

- » For more than 25 years, CIM has developed and operated sustainable infrastructure needed to support growing communities. Key projects include renewable energy, water storage and wasteto-value initiatives.
- CIM is a member of the Principles for Responsible Investment (PRI), a GRESB assessment participant and a partner in the EPA's Energy Star® program, with several LEED certified buildings. Additionally, CIM uses Energy Star® consumption tracking at more than 100 properties.
- » CIM's water storage solution improves water supply sustainability, while its waste-to-value solution produces an alternative to petroleum-based products, cuts carbon emission and frees up landfills.

ESG Committee

» Comprised of leaders from across the organization, CIM's ESG committee supports and elevates CIM's sustainability efforts. The committee authored CIM's formal ESG policy, which details the organization's continued commitment to incorporate ESG best practices into each new project and ongoing.

CIMpact

- » CIMpact coordinates grassroots initiatives and partners with regional and national non-profit organizations to further CIM's positive impact in communities.
- » Through CIMpact, we support and encourage corporate and employee-led voluntary community service activities on both local and national levels.

Diversity, Equity & Inclusion Council

» Through employee education and reporting, as well as community outreach, the Diversity & Inclusion Council plays a crucial role in CIM's effort to encourage employees to honor and celebrate diversity in relationships with each other and all those we serve.

1) While CIM may consider ESG factors when making an investment decision, the Fund does not pursue an ESG-based investment strategy or limit its investments to those that meet specific ESG criteria or standards. Any reference herein to environmental or social considerations is not intended to qualify our duty to maximize risk-adjusted returns.

www.creativemediacommunity.com | ©2023 CMCT | CMCT Creative Media & Community Trust Corporation

CIM Group Commitment to CMCT

CIM Group owns ~45.7% of CMCT common stock

Management and Corporate Governance

CMCT's Board includes CIM Group's three co-founders (Richard Ressler, Avi Shemesh, and Shaul Kuba)

Strong Market Knowledge and Sourcing

CMCT benefits from CIM Group's identification of Qualified Communities, sourcing capabilities and access to resources of vertically integrated platform

Management Agreement/Master Services Agreement Fees

» 1% of net asset value

- » Reimbursement of shared services
- » Income incentive fee is 20% of CMCT's quarterly core funds from operations in excess of a quarterly threshold equal to 1.75% (i.e., 7% on an annualized basis) of CMCT's average adjusted common stockholders' equity, subject to $\operatorname{catchup}^2$
- $\, \text{ \ \ }\,$ 15% of cumulative aggregate realized capital gains net of aggregate realized capital losses minus (ii) the aggregate capital gains fees paid in prior periods. Realized capital gains and realized capital losses are calculated by subtracting from the sales price of a property (a) any costs and expenses incurred to sell such property and (b) the property's original acquisition price plus any subsequent, non-reimbursed capital improvements thereon paid for by CMCT.
- at cost (accounting, tax, reporting, etc.)
- » Perpetual term

1) Includes affiliates of CIM and officers and directors of CMCT. As of August 3, 2023. 2) (i) No incentive fee in any quarter in which the excess Core FFO is \$0; (ii) 100% of any excess core FFO up to an amount equal to (x) the average of the adjusted common stockholders' equity as of the first and last day of the applicable quarter and (y) 0.4375%; and (iii) 20% of any excess core FFO thereafter. Incentive fees payable for any partial quarter will be appropriately prorated

Note: All pages of the presentation must be viewed in conjunction with the Important Disclosures starting on page 37. See "Property Pictures" on page 37 under Important Disclosures.	
www.creativemediacommunity.com ©2023.CMCT CMCT Creative Media & Community Trust Corporation	32

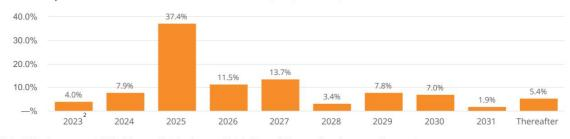
Key Metrics



Top Five Tenants (June 30, 2023)

Tenant	Property	Lease Expiration	 alized Rent housands)	% of Annualized Rent	Rentable Square Feet	% of Rentable Square Feet
Kaiser Foundation Health Plan, Inc.	1 Kaiser Plaza	2025-2027 ¹	\$ 18,220	29.3 %	366,777	27.7 %
U.S. Bank, N.A.	9460 Wilshire Boulevard	2029	4,027	6.5 %	27,569	2.1 %
F45 Training Holdings, Inc.	3601 S Congress Avenue	2030	2,492	4.0 %	44,171	3.3 %
3 Arts Entertainment, Inc.	9460 Wilshire Boulevard	2026	2,741	4.4 %	27,112	2.1 %
Westwood One, Inc.	Lindblade Media Center	2025	 2,030	3.3 %	32,428	2.5 %
Total for Top Five Tenants			29,510	47.5 %	498,057	37.7 %
All Other Tenants			32,582	52.5 %	596,925	45.3 %
Vacant	2.0		 -	- %	223,516	17.0 %
Total Office		_	\$ 62,092	100.0 %	1,318,498	100.0 %

Lease Expirations as a % of Annualized Office Rent (As of June 30, 2023)



Note: Tables above represent 100% of the consolidated and unconsolidated office portfolios, regardless of our ownership percentage.

1) From and after February 28, 2023, with respect to the rentable square feet expiring in 2025, and February 28, 2025, with respect to rentable square feet expiring in 2027, the tenant has the right to terminate all or any portion of its lease with CMCT, effective as of any date specified by the tenant in a written notice given to CMCT at least 15 months prior to the termination, in each case in exchange for a termination penalty, the amount of which is dependent on a variety of factors, including but not limited to the date of the termination notice, the amount of the square feet to be terminated and the location within the building of the space to be terminated. 2) Includes 8,921 square feet of month-to-month leases, as of June 30, 2023.

Note: All pages of the presentation must be viewed in conjunction with the Important Disclosures starting on page 37. See "Property Pictures" on page 37 under Important Disclosures.

www.creativemediacommunity.com | ©2023 CMCT | CMCT Creative Media & Community Trust Corporation

	Three Months Ended			Six Months Ended				
Unaudited and in thousands)		une 30, 2023	June 30, 2022		June 30, 2023		June 30, 2022	
Net loss attributable to common stockholders	\$	(23,815)	\$	(2,349)	\$	(36,530)	\$	(5,160)
Depreciation and amortization		20,472		4,974		29,974		9,978
Noncontrolling interests' proportionate share of depreciation and amortization		(883)				(1,360)		_
Gain on sale of real estate				_		(1,104)		—
FFO attributable to common stockholders	\$	(4,226)	\$	2,625	\$	(9,020)	\$	4,818
Straight-line rent and straight-line lease termination fees		403		(556)		1,147		(391)
Amortization of lease inducements		87		100		174		199
Amortization of above and below market leases		(59)		(63)		(92)		(135)
Amortization of premiums and discounts on debt		19		16		18		13
Amortization and accretion on loans receivable, net		(96)		(144)		(195)		(294)
Amortization of deferred debt origination costs		630		283		1,025		580
Unrealized premium adjustment		255		522		520		1,095
Unrealized loss (gain) included in income from unconsolidated entity		557		(127)		(284)		(127)
Deferred income taxes		42		(9)		31		47
Non-cash compensation		37		37		92		92
Redeemable preferred stock redemptions		315		106		688		181
Redeemable preferred stock deemed dividends		_		4		-		19
Transaction-related costs		· · · · ·		_		3,360		_
Noncontrolling interests' proportionate share of transaction-related costs						(194)		
Recurring capital expenditures, tenant improvements, and leasing commissions	\$	(1,155)	\$	(435)	\$	(2,846)	\$	(1,149)
AFFO attributable to common stockholders	\$	(3,191)	\$	2,359	\$	(5,576)	\$	4,948

Note: All pages of the presentation must be viewed in conjunction with the Important Disclosures starting on page 37. See "Property Pictures" on page 37 under Important Disclosures

www.creativemediacommunity.com | ©2023 CMCT | CMCT Creative Media & Community Trust Corporation

Capital Structure Designed to Enhance Returns and Mitigate Risk



Debt & Preferred Summary (June 30, 2023)¹

Mortgage Payable	Interest structure (fixed/variable etc.)	Interest Rate	Maturity/ Expiration Date	Loan balance (in millions)		
Fixed rate mortgage payable	Fixed	4.14%	7/1/2026	\$	97.1	
Variable rate mortgages payable ²	Variable	SOFR + 3.25% - SOFR +3.35%	6/7/2024 - 7/7/2025	\$	165.7	
Total Mortgage Payable				\$	262.8	
Other Debt						
SBA 7(a) Loan-Backed Notes ³	Variable	SOFR + 2.90%	3/20/2043	\$	49.0	
Total Other Debt				\$	49.0	
Corporate Debt						
2022 Revolving Credit Facility 4	Variable	SOFR + 2.60%	12/14/2025	\$	148.2	
Junior Subordinated Notes	Variable	LIBOR + 3.25%	3/30/2035	\$	27.1	
Total Corporate Debt				\$	175.3	
Total Debt				\$	487.1	

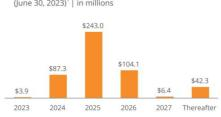
Interest structure (fixed/variable etc.) Coupon

Variable⁴ 7.08%

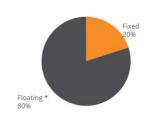
5.50%

5.65%





Fixed Debt vs. Floating Debt (June 30, 2023)¹



See "Important Information - Debt and Preferred Summary" on slide 36. *39% of floating rate debt is subject to interest rate caps

Preferred Stock Series A1

Total Preferred Stock

Total Debt + Preferred Stock

Series A

Series D

Note: All pages of the presentation must be viewed in conjunction with the Important Disclosures starting on page 37. See "Property Pictures" on page 37 under Important Disclosure

Fixed

Fixed

www.creativemediacommunity.com | ©2023 CMCT | CMCT Creative Media & Community Trust Corporation

\$

\$

Maturity/ Expiration Date

N/A

N/A

N/A

Outstanding (in millions)

204.0 5

197.0

1.2

402.3

889.4

Important Information - Debt and Preferred Summary CMC

- Excludes: (a) \$5.3 million of secured borrowings government guaranteed loans, which represent sold loans that are treated as secured borrowing because the loan sales did not meet the derecognition criteria provided for in ASC 860-30, Secured Borrowing and Collateral, and (b) premiums, discounts and debt issuance costs.
- 2. The Company's variable rate mortgages payable are secured by a deed of trust on the respective properties and assignments of rents receivable. As of June 30, 2023, the Company's variable rate mortgages payable had a variable interest rates ranging from SOFR plus 3.25% - 3.35%, with monthly payments of interest only, due on various dates from June 7, 2024 to July 7, 2025 with extension options subject to certain conditions being met. The loans are nonrecourse.
- 3. On March 9, 2023, the Company completed a securitization of the unguaranteed portion of certain of its SBA 7(a) loans receivable with the issuance of \$54.1 million of unguaranteed SBA 7(a) loan-backed notes (with net proceeds of approximately \$43.3 million, after payment of fees and expenses in connection with the securitization and the funding of a reserve account and an escrow account). The SBA 7(a) loan-backed notes are collateralized by the right to receive payments and other recoveries attributable to the unguaranteed portions of certain of our SBA 7(a) loans receivable. The SBA 7(a) loan-backed notes mature on March 20, 2048, with monthly payments due as payments on the collateralized loans are received.
- 4. In December 2022, the Company refinanced its 2018 credit facility and replaced it with a new 2022 credit facility, entered into with a bank syndicate, that includes a \$56.2 million term loan (the "2022 Credit Facility Term Loan") as well as a revolver allowing the Company to borrow up to \$150.0 million (the "2022 Credit Facility Revolver"), both of which are collectively subject to a borrowing base calculation. The 2022 credit facility is secured by properties in the Company's real estate portfolio: six office properties and one hotel property (as well as the hotel's adjacent parking garage and retail property.) The 2022 credit facility bears interest at (A) the base rate plus 1.50% or (B) SOFR plus 2.60%. As of June 30, 2023, the variable interest rate was 7.69%. The 2022 credit facility is guaranteed by the Company and the Companity. The 2022 credit facility is guaranteed by the Company and the Companity subject to cretain financial maintenance covenants. The 2022 credit facility matures in December 2025 and provides for two one-year extension options under certain conditions, including providing notice of the election and paying an extension for 15% of each lender's commitment being extended on the effective date of such extension.

Note: All pages of the presenta

- 5. Outstanding Series A1 Preferred Stock represents total shares issued as of June 30, 2023 of 8,194,099, less redemptions of 34,000 shares, multiplied by the stated value of \$25.00 per share. Includes shares issued to CIM Group in lieu of cash payment of the asset management fee. Gross proceeds are not net of commissions, fees, allocated costs or discount. Dividends on Series A1 Preferred Stock are paid at a rate of the greater of (i) an annual rate of 6.0% (i.e., the equivalent of \$0.3750 per share per quarter) and (ii) the Federal Funds (Effective) Rate for such quarter and plus 2.5% up to a maximum of 2.5% of the Series A1 Preferred Stock Stated Value per quarter.
- 6. Outstanding Series A Preferred Stock represents total shares issued as of June 30, 2023 of 8,820,338, less redemptions of 938,380 shares, multiplied by the stated value of \$25.00 per share. Includes shares issued to CIM Group in lieu of cash payment of the asset management fee. Gross proceeds are not net of commissions, fees, allocated costs or discount.
- Outstanding Series D Preferred Stock represents total shares issued as of June 30, 2023 of 56,857, less redemptions of 8,410, multiplied by the stated value of \$25.00 per share. Gross proceeds are not net of commissions, fees, allocated costs or discount.

www.creativemediacommunity.com | ©2023 CMCT | CMCT Creative Media & Community Trust Corporation

on must be viewed in conjunction with the Important Disclosures starting on page 37. See "Property Pictures" on page 37 under Important Disclosure

Important Disclosures



Annualized Rent. represents gross monthly base rent, or gross monthly contractual rent under parking and retail leases, multiplied by 12. This amount reflects total cash rent before abatements. Where applicable, annualized rent has been grossed up by adding annualized expense reimbursements to base rent. Annualized rent for certain office properties includes rent attributable to retail.

Assets Owned and Operated (AOO). represents the aggregate assets owned and operated by CIM on behalf of partners (including where CIM contributes alongside for its own account) and co-investors, whether or not CIM has discretion, in each case without duplication.

Property Pictures. The property/properties shown may not be representative of all transactions of a given type or of investments generally, may represent an investment/investments that performed better than other investments made by CIM-funds, is not necessarily indicative of the performance of all such investments by CIM-funds and is intended solely to be illustrative of the types of investments that may be made by CMCT. There can be no assurance similar investment opportunities will be available to CMCT or that CMCT will generate similar returns.

Logos. CIM Group is not affiliated with, associated with, or a sponsor of any of the tenants pictured or mentioned. The names, logos, and all related product and service names, design marks and slogans are the trademarks or service marks of their respective companies. The trade names shown are reflective of the tenants in properties owned by CMCT. Corporate tenants may also occupy numerous properties that are not owned by CMCT. CMCT is not affiliated or associated with, is not endorsed by, does not endorse, and is not sponsored by or a sponsor of the tenants or of their products or services pictured or mentioned. The names, logos and all related product and service names, design marks and slogans are the trademarks or service marks of their respective companies. DISCLAIMERS. The results that an investor will realize will depend, to a significant degree, on the assets actually purchased by CMCT from time to time and the actual performance of such assets, which may be impacted by economic and market factors. The actual performance of CMCT will be subject to a variety of risks and uncertainties, including those on slide 2. In no circumstance should the hypothetical returns be regarded as a representation, warranty or prediction that a specific investment or group of investments will reflect any particular performance or that it will achieve or is likely to achieve any particular result or that investors will be able to avoid losses, including total loss of their investments. Inherent in any investment is the potential for loss. There can be no assurance that CMCT will achieve or market the results, that the returns sought will be achieved or that CMCT will be able to execute its proposed strategy. Actual realized returns on investments may differ materially from any return indicated herein.

Note: All pages of the presentation must be viewed in conjunction with the Important Disclosures starting on page 37. See "Property Pictures" on page 37 under Important Disclosures.

www.creativemediacommunity.com | ©2023 CMCT | CMCT Creative Media & Community Trust Corporation

Important Disclosures

Capital Returned to Shareholders The amounts of regular and special cash dividends per share are based on the number of shares outstanding as of the applicable record dates. All amounts have been adjusted to give retroactive effect to the reverse stock split that occurred in 2019. Past performance is not indicative of future results. CMCT is the product of a merger (the "Merger") between a subsidiary of CIM Urban REIT, LLC ("CIM REIT"), a fund operated by CIM Group, and PMC Commercial Trust ("PMC"), a publicly traded mortgage real estate investment trust, consummated in Q1 2014. Berecent dividends and an our comment stock from lanuard 1. 2014. Represents dividends paid on our common stock from January 1 2014 through September 30, 2020. Excludes a special dividend paid to PMC Commercial Trust's stockholders in connection with the Merger, but includes 2014 dividends received by CIM REIT stockholders prior to the Merger and dividends on convertible preferred stock received by Urban Partners II, LLC, an affiliate of CIM REIT and CIM Group, on an as converted basis, in the Merger. The per share equivalent in proceeds from CMCT's June 2016 tender offer is \$6.45, calculated by dividing \$210,000,000, the amount used by CMCT to purchase shares of common stock of CMCT in the tender offer, by 32,558,732, the number of shares of common stock or outstanding immediately prior to such tender offer, as adjusted to give retroactive effect to the reverse stock split that occurred in 2019.

Funds From Operations (FFO) The Company believes that funds from operations ("FFO"), a non-GAAP measure, is a widely recognized and appropriate measure of the performance of a REIT and that it is frequently used by securities analysts, investors and other interested parties in the evaluation of REITs, many of which present FFO when reporting their results. FFO represents net income (loss) attributable to common stockholders, computed in accordance with GAAP, which reflects the deduction of redeemable preferred stock dividends accumulated, excluding gains (or losses) from sales of real estate, impairment of real estate, and real estate depreciation and amortization. The Company calculates FFO in accordance with the standards established by the National Association of Real Estate Investment Trusts (the "NAREIT").

Like any metric, FFO should not be used as the only measure of our performance because it excludes depreciation and amortization and captures neither the changes in the value of our real estate properties that result from use or market conditions nor the level of capital expenditures and leasing commissions necessary to maintain the operating performance of our properties, all of which have real economic effect and could materially impact our operating results. Other REITs may not calculate FFO in accordance with the standards established by the NAREIT; accordingly, our FFO may not be comparable to the FFOs of other REITS. Therefore, FFO should be considered only as a supplement to net income (loss) as a measure of our performance and should not be used as a supplement to or substitute measure for cash flows from operating activities computed in accordance with GAAP. FFO should not be used as a measure of our liquidity, nor is it indicative of funds available to fund CMCT's cash needs, including CMCT's ability to pay dividends.

Adjusted Funds From Operations (AFFO) AFFO is a non-GAAP, non-standardized measure which is widely reported by REITs. Other REITs may use different methodologies for calculating AFFO and, as a result, CMCT's AFFO may not be comparable to the AFFO of other REITs. CMCT calculates AFFO by (a) eliminating the impact on FFO of (i) straight-line rent revenue and expense; (ii) amortization of lease inducements; (iii) amortization of above and below market leases (including ground leases); (iv) amortization of above and below market debt, loan premiums and discounts, and deferred loan costs; (v) amortization of tax abatement; (vii) amortization of loan receivable discount and accretion of fees on loans receivable; (vii) unrealized premium adjustment; (viii) deferred income tax expense; (ix) non-cash compensation expense; (x) loss on early extinguishment of debt; (xi) redeemable preferred stock redemptions; and (xii) redeemable preferred stock deemed dividends and (b) subtracting (i) lease inducement payments and leasing commissions.

AFFO is not intended to represent cash flow but may provide additional perspective on CMCT's operating results and our ability to fund cash needs and pay dividends. AFFO should only be considered as a supplement to net income

Note: All pages of the presentation must be viewed in conjunction with the Important Disclosures starting on page 37. See "Property Pictures" on page 37 under Important Disclosures starting on page 37. www.creativemediacommunity.com | ©2023 CMCT | CMCT Creative Media & Community Trust Corporation 38